

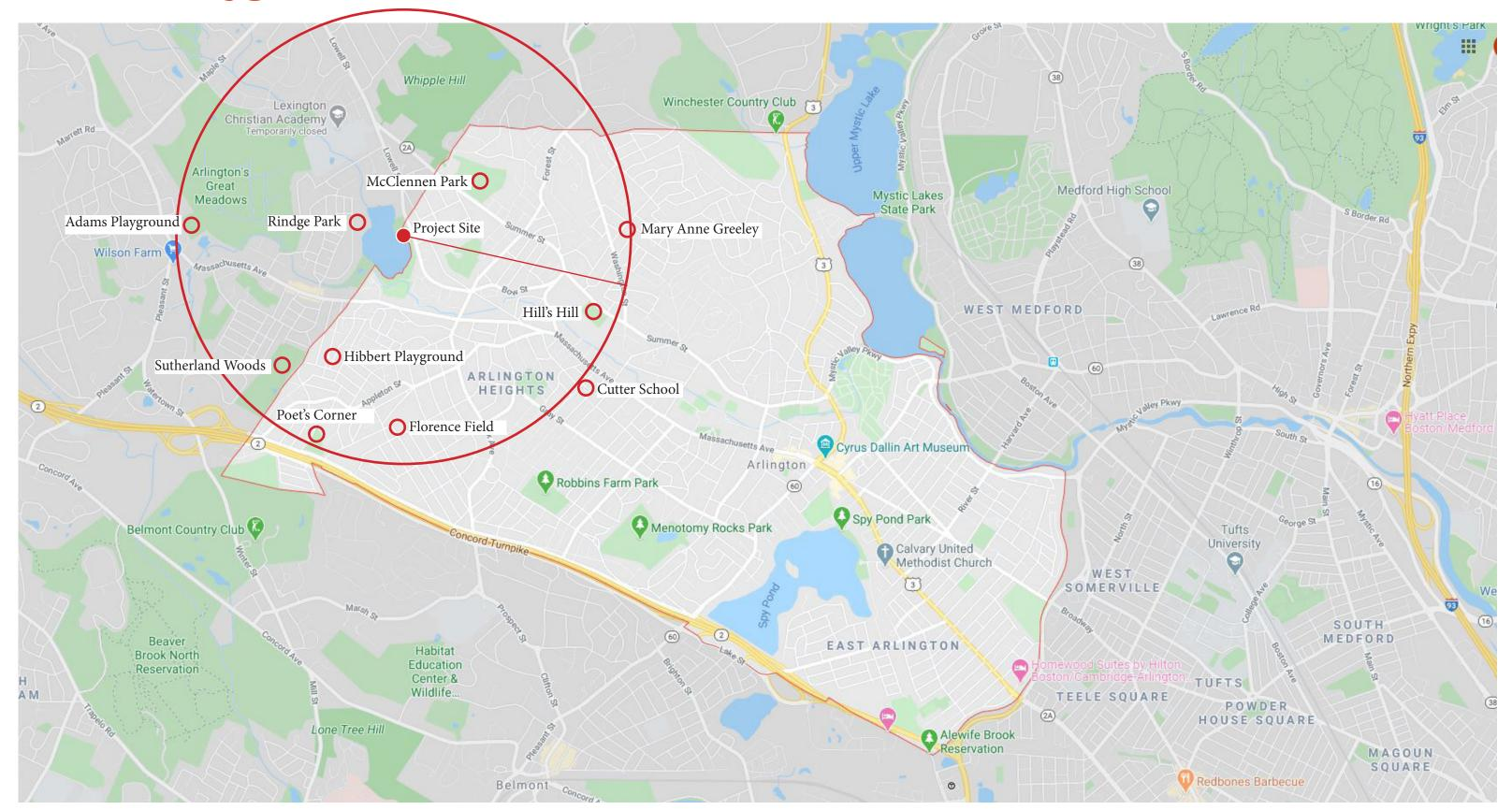
Goals for the Meeting







Context Playgrounds within 1 mile








Hibbert Playground



What do you like about the playground?



What is the playground missing, that could be incorporated at the reservoir playground?

McClennan Park



What do you like about the playground?

What is the playground missing, that could be incorporated at the reservoir playground?



Poet's Corner



What do you like about the playground?



What is the playground missing, that could be incorporated at the reservoir playground?

Other Playgrounds







Alexander Kemp Playground - Cambridge

What do you like about the playground?



Other Playgrounds





Martin's Park - Boston

What do you like about the playground?



Other Playgrounds





Magnolia Park - Arlington

What do you like about the playground?



Existing Playground



What do you like about the playground?

What is the playground missing, that could be incorporated into the new playground?



Existing Playground









Existing Playground













Playground Components

- Age range (2-5yr, 5-12yr)
- Playground theme:
 - Traditional (post-and-platform)
 - Contemporary (ropes and organic shapes)
 - Nature play (imaginative play, wooden structures)
- Main structures
- Group play components
- Small components
- Surfacing





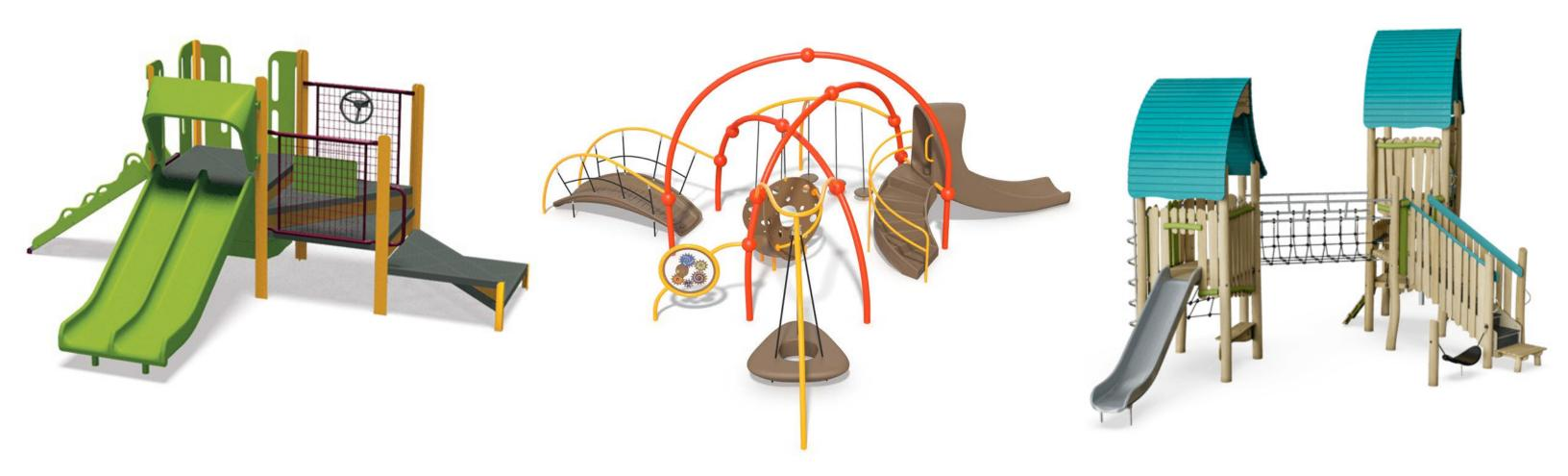








Types of Structures



Post and Platform (Traditional)

- Less expensive
- Not customizable
- Easier for replacements

Arches and Ropes

- More expensive
- Customizable
- Pick and choose desired features

Wooden/Nature Play

- More expensive
- Similar aesthetic to site context (woodland)
- More difficult to repair







Types of Playground

Post and Platform











Types of Playground

Archs & Ropes











Types of Playground

Wooden/Nature Play











Playground Equipment



Shade



Picnic Tables



Rope Course



Monkey Bars



Sand Play



Swings



Slides



Bridge/Tunnels



Playground Equipment Group Components



Seesaw



Tricycle Track



Zipline



Group Swing



Musical Instruments



Climbing Wall



Playground Surfacing



Pour-in-Place - \$20/sf

- Many color options
- Used for any design patterns
- Designs can add play value in graphics Difficult to repair



Rubber Tiles (\$20/sf)

- Easy to repair
- Limited to rectilinear designs



Artificial Turf (\$18/sf)

- Difficult to repair
- Requires routine maintenance



Wood Fiber - \$30/cy* (about (\$0.50/sf))

- *Price does not include edging, approx.
 - Cost effective
 - No color options/surfacing designs



Sand* - \$30/cy (about (\$0.50/sf))

* Not acceptable for safety surfacing *Not ADA compliant



Next Steps

Design Development: July through August 14th On-line survey closes: July 24th Week of July 27th (tentative) Next playground working group meeting: July 28th Public meeting #1 Public meeting #2 August 11th **Permitting:** September **Construction Documentation:** September through November

