

Current Size

Box 7 (uphill) = 23'5" *
Box 2 (downhill) = 26/4"




Proposal #1]

· remove one board from uphill half to reduce height be eliminate "stepping"

] Box 1 = circa 15'5" +

Box 2 = circa 18'5"



· remove one board across entire bed to reduce height (retains "stepping")

Box 1 = circa 15/2"

Box 2 = circa 18/2"

Box 1= x ca.22'5" Box 2 = ca.21'2"

Box 1 = 301/2* Box 2 = 291/2

* all measurements are approximate. They were made by a well-intentioned historian, not a professional builder.

24 JASON ST.

* all measurements are approximate. They were made by a well-intentioned historian, not a professional builder.




Current Size

Box 2 (downhill) = 23/3" *

Box 2 (downhill) = 26/4"

30x1 = 301/2* | Box 2 = 29'4




Proposal #1

remove one board from uphill half to reduce height be eliminate "stepping"

Box 1 = circa 15'5" +

Box 2 = circa 18'5"

Box 1=*
a22'3"
30x2=
a.21'2"



Proposal #2

· remove one board across entire bed to reduce height (retains "stepping")

Box 1 = circa 15/2"

Box 2 = circa 18/2"